Island Style

Active and Relax solutions





VOYAGE 500



VOYAGE yachts



VOYAGE yachts, manufacturers of multiple award winning cruising catamarans, boasts its product range as stylish, elegant and performance oriented.

Known in the sailing world as blue water cruising catamaran builder, **VOYAGE yachts** builds with meticulous attention to detail and highest international standards.

The range of **VOYAGE yachts** products are CE certified and acknowledged for their quality, performance, ease of handling and low maintenance.

The VOYAGE 500

The **VOYAGE 500** features as the most popular luxury cruising charter catamaran and has been acknowledged by Charter Brokers world wide as the most successful crewed or bareboat charter catamaran in service.

Of the **VOYAGE yachts** range of models the **VOYAGE 500** is also the preferred by individuals who want to cruise around the world. The wide beam offers stability, comfort and exceptional space, allowing for an outstanding live aboard and sailing experience!

accommodating

the lining

Queen size berths with en suite bathrooms. Large open plan saloon and galley area with Spacious shaded cockpit. All elements that make for a superb cruising lifestyle.



sleek

Aesthetically shaped and the narrow entry bows, distinguishes the sleek hulls, with an elegant distinct profile.





deluxe

Large open cockpit with walk through to the stern platform makes easy and unmatched access to the water.







practical


High quality low maintenance finished surfaces, configures the **VOYAGE 500** not only pleasureable but also a feasible vessel for charter purposes.



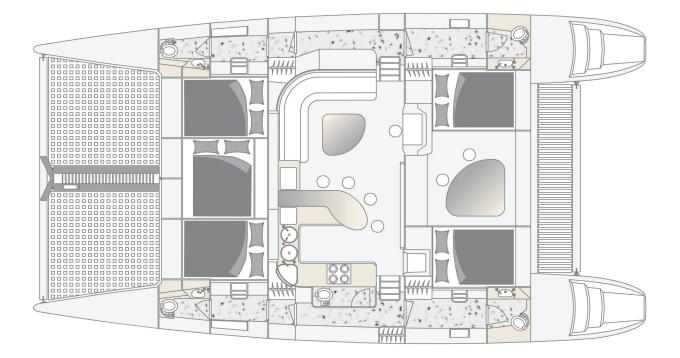


sporty

The performance characteristics for which **VOYAGE yachts** have become known are attributable to the slenderness ratio of the hulls, overall beam and associated sail plan.



layout





specifications

Overall Length:	49.6 ft	15.2 m
Waterline:	47.1 ft	14.4 m
Beam:	27.1 ft	8.3 m
Draft:	3.9 ft	1.2 m
Mast height off dwl:	68.22 ft	20.8 m
Displacement:	22 660 lbs	10 300 kg
Water capacity:	210 US gal	800
Fuel capacity:	132 US gal	500
Motor:		2 x 40 hp Yanmar
Berth:		10 or 8

standard equipment

ANDERSEN 52ST primary winch at helm and 46ST in cockpit QUICK electric windlass, DELTA 40kg anchor LEWMAR hatches and port lights OCEAN AIR sky hatch screens HARKEN battcar, blocks, tracks and cars SPINLOCK jammers Fully battened main with large roach, 2 reefs Self tacking genoa with UV cover Compass, RAYMARINE i70 Color instrumentation RAYMARINE P70 autopilot with 12V WHITLOCK drive ICOM M-402 VHF Radio Engine start 12V batteries @ 110AH Gel cell ships load batteries 12V @ 800AH AMPLE POWER alternators with SMART regulators

galley


Acrylic type counters GRP modules, stainless steel sink Propane hob burners Gourmet stainless steel oven with rotisserie WAECO refrigerator WAECO top opening freezer

saloon, cabin and head

Bar with 3 bar stools Queen size bed with mattress Hanging closet and storage Reading lights Manual marine toilet port and starboard Wash basin, shower, stainless steel rails

options

Equipment, electronics, deck gear and sail plan Options available



Island Style

Active and Relax solutions